

Department of Basic Education 222 Struben Street, Pretoria Call Centre: 0800 202 933 callcentre@dbe.gov.za Switchboard: 012 357 3000









CONTENTS

ABOUT THE PLANNER AND TRACKER	3
ADJUSTED SCHOOL CALENDER	4
CONTENT COVERAGE	6
WEEKLY PLANNER AND TRACKER	6
ASSESSMENT RATIONALE AND RESOURCES	15
ITEM BANK FOR WRITTEN ASSESSMENTS: EXEMPLARS	17
SKILLS MASTERY ASSESSMENTS	22
SKILLS MASTERY EXEMPLARS	25
CONSOLIDATION (REVISION) ASSESSMENTS FOR END OF TERM	34

ABOUT THE PLANNER AND TRACKER

This 2021 Revised Recovery Curriculum and Assessment Planner and Tracker is provided by the National Education Collaboration Trust (NECT) on behalf of the Department of Basic Education (DBE)! We hope that this programme provides you with additional skills, methodologies and content knowledge that you can use to teach your learners more effectively.

WHAT IS NECT?

In 2012 our government launched the National Development Plan (NDP) to eliminate poverty and reduce inequality by the year 2030. Improving education is an important goal in the NDP which states that 90% of learners will pass Maths, Science and languages with at least 50% by 2030. This is an ambitious goal for the DBE to achieve on its own, so the NECT was established in 2015 to assist in improving education.

The NECT has successfully brought together groups of people interested in education so that we can work collaboratively to improve education. These groups include the teacher unions, businesses, religious groups, trusts, foundations and NGOs.

PURPOSE OF PLANNER AND TRACKER

- 1) To mediate the amendments of the trimmed and re-organised 2021 Annual Teaching Plan including School-Based Assessments for Mathematics Grade 4.
- 2) To ensure that meaningful teaching continues during the remaining teaching time as per the school calendar for TERM 4.
- 3) To assist teachers with guided pacing and sequencing of curriculum content and assessment.
- 4) To enable teachers to cover the core skills and knowledge in each grade within the available time.
- 5) To assist teachers with planning for the different forms of assessment.
- 6) To ensure learners are adequately prepared for the subsequent year/s in terms of skills, knowledge, attitudes and values.

PREAMBLE

It must be emphasized that term 1, term 2 and term 3 content coverage by teachers were impacted by COVID-19. Schools were particularly disrupted by the fact that learners only attended school for 50% of the time and had to endure variations of the rotation system implemented in the schools. Disruption in schools has also meant disruption in different forms of assessment, so it has been hard to fully pin down exactly how much the school closures and transitions in and out of virtual learning have affected students' mathematical learning, but the evidence so far doesn't bode well.

Curriculum coverage in term 1, 2 and 3, must be viewed and implemented in term 4, in the light of some contextual realities that includes the following:

- 1) 2020 was an abnormal year in terms of content coverage. Learners have progressed to a higher grade level without learning all the core skills required for that grade.
- 2) Some learners were not in school for most of 2020 and perhaps part of 2021.
- 3) Mathematics is almost always formally learned at school. Many of our parents are often less well-equipped to help their children with mathematics, at a time when parent support can be even more crucial to student progress. This means that the burden falls directly on our teachers.

4) Broader stress and trauma related to the pandemic may worsen existing mathematics anxiety in some students, and mathematics anxiety can exacerbate students' other stress while in class.

Awareness of the above challenges and the consequent assumptions that emerge out of it, is crucial for the implementation of the Revised ATPs emphasizing the recovery of skills not yet mastered in mathematics. This Planner and Tracker is in alignment with the theme of recovery of skills not learnt and covers the following:

- 1) aims to ensure that the critical skills, knowledge, values and attitudes outlined in the ATPs are covered over this time period.
- 2) Curriculum Reorganisation and Trimming for this term purports to reduce the envisaged curriculum to manageable core content, skills, knowledge, attitudes and values to enhance deep and meaningful learning.
- 3) Create opportunities through adjusted ATPs to strengthen pre-knowledge, consolidation, revision, and deeper learning.
- 4) The Planner and Tracker clearly define the core knowledge, skills, attitude to be taught and assessed more specifically to guide and support teachers.
- 5) It also aligns curriculum content and assessment to the available teaching time. Entrench assessment for learning as a Pedagogical Approach to address the learning losses.
- 6) Be used as planning tool to inform instruction during the remaining school terms.

ADJUSTED SCHOOL CALENDAR

SCHOOL TERMS	DATES	TEACHING DAYS
Term 1	15 February - 23 April	50(10 weeks)
Term 2	3 May – 9 July	50(10 weeks)
Term 3	26 July – 01 October	50(10 weeks)
Term 4	11 Oct - 15 Dec	48(10 weeks)

NOTES:

- TEACHING APPROACH in this term assumes that ALL learners are attending schools and the Rotation system may not be implemented meaning that schools may implement normal timetable.
- NECT TERM 4 Planner and Tracker has 48 teaching and learning days, of which 15 days are used for formative and summative Assessment days.
- NECT Term 4 Planner and Tracker focuses on Deep learning through assessment for learning
 There is no time for assessment that does not inform the way forward. Teachers should consolidate, revise and remediate through error analysis that leads to skills mastery.

MANAGING TIME ALLOCATED IN THE TRACKER

- The tracker for each term contains details of work to be covered over 60 lessons per term, six per week for ten weeks.
- The CAPS prescribes **SiX hours** of Mathematics per week in Grade 4.
- Each school will organise its timetable differently, so the programme of lessons is based on work in the Learner's Book and DBE workbook, which should take just over an hour per day to complete.

- You might have to divide the sessions in the programme slightly differently to accommodate the length of the lessons at your school.
- Depending on the pace at which your learners work, and how much support is needed,
- you might also have to supplement the set activities by using other resources to ensure that the full six hours allocated to teaching Mathematics is used constructively.
- The breakdown of work to be done each week corresponds to the 'annual teaching plan and programme of assessment' drawn up by the Provincial Department of Education; however, the tracker gives a more detailed outline of what should be taught each day.
- This tracker is designed for a term that is 10 weeks long.
- In most weeks, one lesson is set aside for you to catch up on work not done in the previous five lessons, or to provide remedial support or enrichment.
- The formal teaching programme, the project, some revision, and the term test should be completed by the end of Week 9.

<u>REMEMBER</u>: The teacher should employ group teaching based on principles of differentiation – cater for the needs of every learner by making sure every learner masters the fundamental skills in mathematics. The teacher is also mindful to plan well for effective assessment for learning to inform the remediation and teaching, through the skills mastery approach applied in this Planner and Tracker.

LINKS TO THE DBE WORKBOOKS

The tracker gives links to worksheets in the DBE workbooks relevant to the content described for each day. The worksheets are referred to by worksheet number and page number. These workbooks should be used in conjunction with the Learner's Book activities. You should review the suggested worksheets before each lesson and decide how best to use them – for teaching, revision, extension or consolidation, in class or for homework.

TEACHING TIME

Since there are 6 hours allocated for Mathematics per week, the following is a suggested plan for daily lessons.

WEEK:	6 hours
Consolidation of Concepts – skills mastery and other New Concept – class activity	10 min 50 min

CONTENT COVERAGE

TERM 4	Week 1 4 days	Week 2 5 days	Week 3 5 days	Week 4 5 days:	Week 5 5 days	Week 6 5 days	Week 7 5 days	Week 8 5 days	Week 9 5 days	Week 10 3 days
Hours per week	5 hrs.	6 hrs.	6 hrs.	6 hrs.	6 hrs.	6 hrs.	6 hrs.	6 hrs.	6 hrs	3 hrs.
Hours per topic	9 hr	-	6 hrs.		hrs.	6 hrs.		6 hrs.	6 hrs	3 hrs.
Topics, concepts and skills	Perimeter - Measure perimeter - Measure perimeter - measuring tapes Measurement of area - Find areas of regult shapes by counting order to develop an square units	using rulers or ar and irregular squares on grids in	CAPACITY/VOLUME Practical Measuring	fractions, in and equal comparing quantities (ratio)	NCES Sentences to em situations EMS In contexts In context In	REVISION	REVI	ISION	FORMAL ASSESSMENT TASK TEST All Term 3 and Term 4 topics	FORMAL ASSESSMENT TASK TEST All Term 3 and Term 4 topics
CORE		DID ALL	LEARNERS	DID A	LL LEARN	IERS	NI	EW		
QUES	STIONS	MASTER SKILLS?	R TERM 1 and 2	MAST	ER TERM	I 3 SKILLS?	CO	ONCEP	TS/CONT	ENT

RECOMMEN-	1. In	mplement at least two Skills Mastery (SM)	NEW
DATION	fc	ormative assessments every week.	CONCEPTS/CONTENT
	2. C	Consolidation of Concepts – 10 minutes – twice a	
	w	veek apply 5-item SM assessments.	
	3. To	eacher – can use SM as individual, pair, small	
	gı	roup, or whole class activity.	
	4. A	im – to consolidate, remediate and work towards	
	m	nastery.	
	5. R	ecord – monitor learners who have learning gaps	
	in	n the REFLECTION section of the Tracker	

WEEKLY PLANNER AND TRACKER

RECOMMENDATION

<u>BASELINE TERM 4</u>: Implement DBE Baseline assessments or see exemplar in Planner and Tracker or any similar diagnostic – Based on term 1, 2 and 3 core skills. Teachers are encouraged to use the exemplar, based on what content they have completed. Meaning teachers can select different items in the diagnostic for their purposes.

<u>WHEN</u>: Day 1, allow learners to complete individually and/or work with ability groups based on your classroom context. Day 2 is set aside for remediation purposes.

<u>NUMBER OF ITEMS</u>: Grade 4 = 20 items — depending on your context and ability groups <u>ITEM BANK</u>: Items can also be drawn from previous:

1) BASELINE/READINESS assessment, 2) Assessment Resources in this TRACKER or 3) the DBE Item Bank and 4) PREPARATION: Test, Marking Guideline/s, Marksheet and apparatus.

11 - 15 October 2021

	Week 1				
Lesson	ATP Content	concepts, skills	DBE workbook	Resources	Date
1		Baseline: (Revision, consolidation of term 1,2 & 3 skills)			
2		Baseline: Remediation – error analysis			
	PERIMETER AND AREA Perimeter: Measure perimeter using rulers or measuring tapes	Find perimeters	Bk 2 No. 127 (pp.146 & 147)		
4	PERIMETER AND AREA Measurement of area: Find areas of regular and irregular shapes by counting squares on grids in order to develop an understanding of square units	Find areas of regular and irregular shapes	Bk 2 No. 128 (pp. 148)		
5	PERIMETER AND AREA Measurement of area: Find areas of regular and irregular shapes by counting squares on grids in order to develop an understanding of square units	Find areas of regular and irregular shapes	Bk 2 No. 128 (pp. 149)		
6	PERIMETER AND AREA	Find areas of regular and irregular shapes counting squares	Bk 2 No. 129 (pp. 150)		

Notes for the teacher.

- 1. The Baseline Assessment can be administered one-on one or to a group of at least 5 learners at a time it is an assessment FOR learning.
- 2. The onus is on the teacher to prepare substantial activities for the rest of the learners while the Baseline Assessment is being administered.
- 3. Prepare well study the Baseline Assessment i.e. familiarise yourself with the apparatus and templates that must be used.

Reflection	
DID ALL THE LEARNERS LEARN THE WEEKLY SKILLS? ARE THEY ABLE TO:	What will you change next time? Why?
 Find perimeters Find areas of regular & irregular shapes Find area by counting squares 	Struggling Learners Names:
	HOD: Date:

18 - 22 October 2021

	Week 2				
Lesson	ATP Content	concepts, skills	DBE workbook	Resources	Date

	DEDIMETED AND ADEA		ב אם	I	
	PERIMETER AND AREA	Find perimeters	Bk 2		
7	Perimeter:		No. 129 (pp.		
	Measure perimeter using rulers or		151)		
	measuring tapes	Fire discount leaves	Bk 2		
	CAPACITY/VOLUME	Finding volume	No. 130 (pp.		
	Practical Measuring	counting cubes	152 & 153)		
	Estimate and practically measure 3-D		152 (4 155)		
8	objects using measuring instruments such				
	as:- measuring spoons- measuring cups,-				
	measuring jugs Record, compare and order capacity and				
	volume of 3D objects in (ml) and litres (l)				
	CAPACITY/VOLUME	Finding volume	Bk 2		
	•	Finding volume counting cubes	No. 131 (pp.		
	Practical Measuring	counting cubes	154 & 155)		
	Estimate and practically measure 3-D				
9	objects using measuring instruments such as:— measuring spoons— measuring cups,—				
	measuring jugs				
	Record, compare and order capacity and				
	volume of 3D objects in (ml) and litres (l)				
	CAPACITY/VOLUME	Finding volume	Bk 2		
	Practical Measuring	counting cubes	No. 132 (pp.		
	Estimate and practically measure 3-D		156 & 157)		
4.0	objects using measuring instruments such				
10	as:- measuring spoons- measuring cups,-				
	measuring jugs				
	Record, compare and order capacity and				
	volume of 3D objects in (ml) and litres (l)				
	CAPACITY/VOLUME	Estimate	Bk 2		
	Practical Measuring	capacity	No. 65 (pp. 2 &		
	Estimate and practically measure 3-D	Measure	3)		
	objects using measuring instruments	capacity using			
11	such as:- measuring spoons- measuring	spoons, cups,			
	cups,– measuring jugs	jugs			
	Record, compare and order capacity and				
	volume of 3D objects in (ml) and litres				
	Assessment Activity: Consolidate and revise	∟ – assess learners f	raction understand	ina	
12	remediate for understanding – use SM Activi		raction unacistana	"'g,	
Reflection					
	•	S2 ADE THEV	What will you of	hange poyt tip	no2
DID ALL THE LEARNERS LEARN THE WEEKLY SKILLS? ARE THEY ABLE TO: Why? Why?					
	nate capacity	Struggling Lea	aineis Name	:5:	
	sure capacity using spoons, cups and jugs				
	. , 5 . , , , , , , , , ,				
			HOD.		
			HOD:		
			Date:		
1			a.o.		

25 - 29 October 2021

	Week 3				
Lesson	ATP content	concepts, skills	DBE workbook	Resources	Date
13	CAPACITY/VOLUME Practical Measuring Estimate and practically measure 3-D objects using measuring instruments such as:— measuring spoons— measuring cups,— measuring jugs Record, compare and order capacity and volume of 3D objects in (ml) and litres (I)	Estimate capacity Measure and compare capacity and volume	Bk 2 No. 66a (pp. 4 & 5)		
14	CAPACITY/VOLUME Practical Measuring Estimate and practically measure 3-D objects using measuring instruments such as:— measuring spoons— measuring cups,— measuring jugs Record, compare and order capacity and volume of 3D objects in (ml) and litres (I)	Estimate capacity Measure and compare capacity and volume Identifying appropriate measuring units	Bk 2 No. 66b (pp. 6 & 7)		
15	CAPACITY/VOLUME Calculations and problem- solving Solve problems in contexts involving capacity/volume Convert between millilitres and litres limited to examples with whole numbers and fractions	Finding capacity in real contexts Converting litres to millilitres	Bk 2 No 67a (pp. 8 & 9)		
16	CAPACITY/VOLUME Calculations and problem- solving Solve problems in contexts involving capacity/volume Convert between millilitres and litres limited to examples with whole numbers and fractions	Solving capacity problems in real contexts	Bk 2 No 67b (pp. 10 & 11)		
17	CAPACITY/VOLUME Calculations and problem- solving Solve problems in contexts involving capacity/volume Convert between millilitres and litres limited to examples with whole numbers and fractions	Solving capacity problems using fractions	Bk 2 No 68 (pp. 12 & 13)		
18	Assessment Activity: Consolidate and re remediate for understanding – use SM		fraction underst	anding,	
	Reflection				

	HOD: Date:
 Converting from litres to ml and vice versa Solve capacity problems using fractions 	
 Compare capacity and volume Identify appropriate measuring units Calculate capacity in real contexts 	Struggling Learners names:
 Estimate capacity Measure capacity 	
DID ALL THE LEARNERS LEARN THE WEEKLY SKILLS? ARE THEY ABLE TO:	What will you change next time? Why?

1 – 5 November 2021

	Week 4				
Day	ATP Content	CAPS content, concepts, skills	DBE workbook	Resourc es	Date
	USE ALL FOUR BASIC OPERATIONS TO SOLVE PROBLEMS IN CONTEXT NUMBER SENTENCES Write number sentences to describe problem situations	Finding number sentences	Bk 1 No. 6a (pp. 14 & 15) No. 6b (pp. 16 & 17)		
	USE ALL FOUR BASIC OPERATIONS TO SOLVE PROBLEMS IN CONTEXT NUMBER SENTENCES Write number sentences to describe problem situations	Finding number sentences using properties of maths	Bk 1 No. 29 (pp. 84 & 85 No. 30b (pp. 88 & 89)		
	USE ALL FOUR BASIC OPERATIONS TO SOLVE PROBLEMS IN CONTEXT NUMBER SENTENCES SOLVING PROBLEMS- Solve problems in contexts involving whole numbers and fractions, including:— financial contexts—measurement contexts—fractions, including grouping and equal sharing—comparing two or more quantities of the same kind (ratio)—comparing two quantities of different kinds (rate)	Solve fraction problems in a variety of contexts	Bk 2 No 75 (pp. 26 & 27) No. 122 (pp. 136 & 137)		
22	USE ALL FOUR BASIC OPERATIONS TO SOLVE PROBLEMS IN CONTEXT NUMBER SENTENCES SOLVING PROBLEMS- Solve problems in contexts involving whole numbers and fractions, including:— financial contexts—measurement contexts—fractions, including grouping and equal sharing—comparing two or more quantities of the same kind (ratio)—comparing two quantities of different kinds (rate)	Using a budget to solve money problems	Bk 2 No 97 (pp. 76 & 77)		
	USE ALL FOUR BASIC OPERATIONS TO SOLVE PROBLEMS IN CONTEXT NUMBER SENTENCES	Solving problems with measuring contexts	Bk 2 No. 112 (pp. 114 & 115)		

ccc fra m ind ccc sa qu	OLVING PROBLEMS- Solve problems in ontexts involving whole numbers and ractions, including:— financial contexts—neasurement contexts— fractions, including grouping and equal sharing—comparing two or more quantities of the ame kind (ratio)— comparing two uantities of different kinds (rate)				
	sessment Activity: Consolidate and revise runderstanding – use SM Activities	– assess learners fraction	n understanding, r	remediate	
	Reflection				
SKILLS? A Write Findir of ma Solve conte Using	e fraction problems in a variety of	What will you change Struggling Learners	•		
		HOD:		Date:	

8 – 12 October 2021

	Week 5				
Day	ATP Content	concepts, skills	DBE workbook	Resources	Dat e
	USE ALL FOUR BASIC OPERATIONS TO SOLVE PROBLEMS IN CONTEXT NUMBER SENTENCES SOLVING PROBLEMS- Solve problems in contexts involving whole numbers and fractions, including:— financial contexts— measurement contexts— fractions, including grouping and equal sharing— comparing two or more quantities of the same kind (ratio)— comparing two quantities of different kinds (rate)	to some prosterile	Bk 1 No. 59 (pp. 152 & 153) Bk 2 No 124 (pp. 140 & 141)		
	USE ALL FOUR BASIC OPERATIONS TO SOLVE PROBLEMS IN CONTEXT NUMBER SENTENCES SOLVING PROBLEMS- Solve problems in contexts involving whole numbers and fractions, including: financial contexts— measurement contexts— fractions, including grouping and equal sharing— comparing two or more quantities of the same kind (ratio)— comparing two quantities of different kinds (rate)	Some money producing	Bk 2 No 126 (pp. 144 & 145)		

		solv		Bk 2 No 142 (pp. 176 & 177)		
	USE ALL FOUR BASIC OPERATIONS TO SOLVE PROBLEMS IN CONTEXT NUMBER SENTENCES SOLVING PROBLEMS- Solve problems in contexts involving whole numbers and fractions, including:— financial contexts— measurement contexts— fractions, including grouping and equal sharing— comparing two or more quantities of the same kind (ratio)— comparing two quantities of different kinds (rate)	cor	iving problems in	Bk 1 No 58 (pp. 150 & 151)		
		prol	ng rate and ratio to solve blems	Bk 1 No 60 (pp. 154 & 155) No. 61 (pp. 156 & 157)		
30	Complete and consolidate the weel ASSESSMENT-PROJECT	k's a	assessment and work. I	FORMAL		
	Reflection					
 DID ALL THE LEARNERS LEARN THE WEEKLY SKILLS? ARE THEY ABLE TO: Using grouping and sharing to solve problems Using ratios and division to solve money problems Using ratios and division to solve money problems Solving problems in context Using rate and ratio to solve problems 		ney	What will you change r	·		
		-	HOD:		Date:	

15 - 19 November 2021

	Week 6					
Day	ATP Content	concepts, skills	DBE workbook	Resourc es	Date	
31	Consolidation assessment 1					
32	Remediation					
33	Skills Mastery assessments 11 and 12					
34	Consolidation assessment 2					
35	Remediation					
36	Assessment activity: remediation of concepts which some learners have not fully understood and enrichment cards for the learners who are on track					
	Reflection					
SKILLS? Orde Calc Solv Iden	THE LEARNERS LEARN THE WEEKLY ARE THEY ABLE TO: er lengths of different sizes culate distances in km re time problems tify and name polygons w 2-D shapes	What will you change Struggling Learners		y?		
		HOD:		Date	 :	

22 – 26 November 2021

	22 – 26 November 2021							
	Week 7							
Day	ATP Content	conce	epts, skills	DBE workbook	Resources	Date		
37	Consolidation assessment 3							
38	Remediation							
39	Skills Mastery assessments – selected items from term 3							
40	Consolidation assessment 4							
41	Remediation							
42	Assessment activity: remediation of and enrichment cards for the learne			earners have not ful	ly understood			
	Reflection							
DID ALL THE LEARNERS LEARN THE WEEKLY SKILLS? WHAT ARE THEY ABLE TO MASTER: What will you change next time? Why?								
	Struggling Learners Names:							

HOD: Date:

29 November – 3 December 2021

	Week 8					
Day	ATP content	concepts,	skills	DBE workbook	Resources	Date
43	Revision and consolidation					
44	Revision and consolidation					
45	Revision and consolidation					
46	Revision and consolidation					
47	Revision and consolidation					
48	Revision and consolidation					
	Reflection					
DID ALL THE LEARNERS LEARN THE WEEKLY SKILLS? What will you change next time? Why? WHAT SKILLS ARE THEY ABLE TO MASTER:						
			Struggling	g Learners Names:		
			HOD:			ate:

6 – 10 December 2021

	Week 9				
Day	ATP content	concepts, skills	DBE workbook	Resources	Date
49	FORMAL ASSESSMENT TASK				
	TEST – term 3 and 4 concepts				
50	FORMAL ASSESSMENT TASK				
	TEST – term 3 and 4 concepts				
51	FORMAL ASSESSMENT TASK				
	TEST – term 3 and 4 concepts				
52	FORMAL ASSESSMENT TASK				
	TEST – term 3 and 4 concepts				
53	FORMAL ASSESSMENT TASK				
	TEST – term 3 and 4 concepts				
54	FORMAL ASSESSMENT TASK TEST – term 3 and 4 concepts				
	Reflection				
	What will you change next time? Why?				
		HOD:		Date:	

13 - 15 December 2021 (three day week)

	Week 10					
Day	ATP content	conce	pts, skills	DBE workbook	Resources	Date
55	FORMAL ASSESSMENT TASK TEST – term 3 and 4 concepts					
56	FORMAL ASSESSMENT TASK TEST – term 3 and 4 concepts					
57	FORMAL ASSESSMENT TASK TEST – term 3 and 4 concepts					
58						
59						
60						
	Reflection					
	dentify some skills that need revising during the next term in 2022 What will you change next time? Why?					
		Struggling	Learners Names	:		

ASSESSMENT RATIONALE AND RESOURCES

Assessment Term Plan

The assessment term plan gives an overview of

- 1) how the formal and informal assessment programme fits into the weekly lesson plans.
- 2) How the skills mastery assessments fit into the weekly lesson plans

Note:

- There is one FORMAL Assessment tasks: 1) Test.
- NOTE: SBA weighs 80% and Term 4 Test weighs 20%
- The Skills mastery assessments aimed at consolidating, revising and remediating skills already covered this year are added at the end of the document.
- FOUR Consolidating assessments have been included for teachers to use during the end of term two-week REVISION PROGRAMME.

Written assessment tasks are to be selected and marked by teachers in appropriate lessons according to the lesson plans. Teachers may wish to group the items or use them individually.

Week Skills Mastery Activities (Tuesdays and Thursdays)	Formative Assessment Activities: Aimed to enhance Revision Programme
---	--

1	Baseline Assessment	Baseline Assessment
2	Tuesday Skills mastery Assessment 1 Thursday Skills mastery Assessment 2	
3	Tuesday Skills mastery Assessment 3 Thursday Skills mastery Assessment 4	
4	Tuesday Skills mastery Assessment 5 Thursday Skills mastery Assessment 6	
5	Tuesday Skills mastery Assessment 7 Thursday Skills mastery Assessment 8	
6	Lesson 3 Skills mastery Assessment 9 Skills mastery Assessment 10	Lesson 1 and 2: Consolidation Assessment 1 plus Remediation Lesson 4 and 5: Consolidation Assessment 2 plus Remediation
7	Lesson 3 Skills mastery Assessment 11 Skills mastery Assessment 12	Lesson 1 and 2: Consolidation Assessment 1 plus Remediation Lesson 4 and 5: Consolidation Assessment 2 plus Remediation
8		TEACHERS REVISION PROGRAMME
9		FORMAL ASSESSMENT TASK – Test
10		FORMAL ASSESSMENT TASK – Test

Exemplar Written Baseline Assessment ITEMS with marking memos.

The exemplar items can be used as a baseline diagnostic pre-assessment, but can be used, later in the term, as a post-assessment to monitor learning.

The skills mastery items can be used as a secondary formative assessment, both to monitor progress in learning skills and mastery of skills. For example, the teacher can select 5 items from the first three Skills Mastery Assessments (a selection from 15 items) and use it for end of week assessments. End-of-week days have been planned for this purpose, as well as for consolidating the learning of the week's content.

- Written formative assessments is to be done in addition to oral and practical assessment to carry out meaningful continuous assessment throughout the term, aimed at learning skills
- You need to plan when you will do a written assessment. We suggest you do it at the end-of week.

- The questions provided in the exemplar and Skills Mastery Assessments are taken from past written assessment papers and assessments generally, that were previously in the lesson plans. We suggest you use selected items as smaller written assessment tasks. This aligns better with the curriculum objective of continuous assessment.
- There is one lesson "slot" per week that is assigned for you to catch up or consolidate the lesson plan content covered in the week's lessons. This lesson should also be used for the purpose of carrying out written assessment tasks or to complete oral or practical tasks for that week.

ITEM BANK FOR BASELINE: EXEMPLAR

A. 64

B. 32

Surname:		
	Воу	Girl
Name:		
Date of birth	Date:	30
INSTRUCTIONS TO LEARNERS:		
1. Time: 30 minutes.		
2. Answer all the questions.		
3. Write neatly and show all your calculations.		
4. No calculators may be used.		
SECTION A		
Question 1		
MULTIPLE CHOICE		
Circle the letter of the correct answer.		
1.1 Which pair of dice does not fit with the others?		(1)
A. \bullet B. \bullet C. \bullet	D	E. •••••
1.2 How many white tiles are there on a chessboard?		
		(1)
		(1)

C. 24

D. 56

E. 72

1.3 How tall is Jackie?



(1)

- A. 1,64 cm
- B. 1,57 cm
- C. 1,73 cm
- D. 1,62 c m
- E. 1,67 cm

This analogue clock shows the time at night. What will a digital clock show for the same time?





- A. 10:02
- B. 10:10
- C. 10:12
- D. 22:02
- E.22:10

SECTION B

Question 1

1.1 Write these numbers in order from the biggest to the smallest:

(1)

- 6 021
- 6 201
- 6 001
- 6 012
- 6 120
- 6 010

1.2 What is the place value of the underlined digit in $1\underline{3}$ 425?

(1)

1.3 Round 9 021 off to the nearest 100. (1)

Question 2

2.1 Complete the patterns:



39; 44; 49<u>;</u> b.

(1)

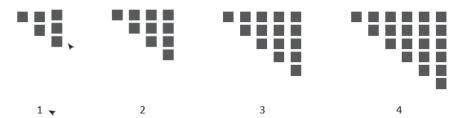
c.







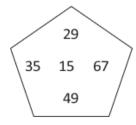
e. Look at the pattern of the squares below:



Now complete the table. (2)

Pattern number	1	2	3	4	5	6
Number of squares	6	10	15	21		

2.2 Circle the multiples of 7 in the pentagon. (1)



Question 3

Calculate using any method. You must show all your steps in your calculations.

a.	4 749 + 4 687	b.	4 458 – 766	
		(2)		(2)
c.	79 × 26	d.	347 ÷ 5	
		(3)		(3)

Question 4

Use the fraction wall to help you.

	1 whole																	
	<u>1</u> 2						<u>1</u> 2											
<u>1</u> 3						<u>1</u>	<u>L</u>						<u>1</u> 3	:				
	<u>1</u> 4					<u>1</u> 4						<u>1</u> 4		<u>1</u> 4				
<u>1</u> 5					<u>1</u> 5				1	<u>L</u>				<u>1</u> 5	<u>1</u> 5		<u>1</u> 5	
<u>1</u> 6			1	<u>l</u> 5			<u>1</u> 6				<u>1</u> 6			<u>1</u>				<u>1</u> 6
<u>1</u> 7			<u>1</u> 7			<u>1</u> 7			<u>1</u>	<u>L</u>		<u>1</u> 7			<u>1</u> 7			<u>1</u> 7
<u>1</u> 8		<u>1</u> 8		·	<u>1</u> 8			<u>1</u> 8			<u>1</u> 8		<u>1</u> 8			<u>1</u> 8		<u>1</u> 8
<u>1</u> 9		<u>1</u> 9		<u>1</u> 9			<u>1</u> 9		19	<u>L</u>		<u>1</u> 9		<u>1</u> 9		<u>1</u> 9	:	<u>1</u> 9
<u>1</u>	<u>1</u>)	1	<u>1</u> .0		1 10		1 10		1	<u>L</u> 0	1	<u> </u>	1 10)		1 10	<u>1</u>

- Fill in <, > or = 4.1

(1)

- (1)
- 4.2 Work out the answer:
 - $\frac{1}{6} + \frac{2}{6} + \frac{1}{6} = \underline{\hspace{1cm}}$
- 4.3 Complete the fraction:
 - $\frac{4}{8} = \boxed{2}$

(1)

(1)

SOLUTIONS AND MEMORANDUM

Note: The last column in the memorandum shows the cognitive level for each question in the test.

The levels are:

 $\ensuremath{\mathbf{K}}\xspace$: Knowledge: straight recall; use of mathematical facts and vocabulary; rounding off

RP: Routine procedure: perform well-known procedures; simple applications

C: Complex procedure: problems involving complex calculations and/or higher order reasoning

 $\textbf{P:} \ \textbf{Problem solving non-routine problems:} \ \textbf{higher order understanding and processes.}$

More information about these levels can be found in the CAPS (p. 296).

Exped	cted answer	Marks	Content area	Cognitive level	
SECT	ION A				
Quest	tion 1				
1.1	D✓	1 mark each	1	К	
1.2	В ✓	(5)	1	С	
1.3	A 🗸		4	RP	
1.4	E✓		4	С	
			4	Р	
SECT	ION B				
Quest	tion 1				
1.1	6 201, 6 120, 6 021, 6 012, 6 010, 6 001 ✓	1 mark each (3)	1	К	
1.2	3 000 ✓		1	К	
			1	К	
Ques	tion 2				
2.1 a	3.5 ✓	1 mark for getting both correct or no mark (1)	1	К	
2.1 b	54; 59 🗸	1 mark for getting both correct or no mark (1)	2	RP	
2.1 c	ΔΟ,	1 mark for getting both correct or no mark (1)	2	RP	
2.1 d	24 ✓	1 mark for the correct answer (1)	2	С	
2.1 e	28 squares in pattern 5 ✓ 36 squares in pattern 6 ✓	1 mark each (2)	2	С	
2.2	35; 49 ✓	1 mark for getting both correct or no mark (1)	1	К	

Quest	tion 3			
а	$(4\ 000 + 700 + 40 + 9) + (4\ 000 + 600 + 80 + 7) = (4\ 000 + 4\ 000) + (700 + 600) + (40 + 80) + (9 + 7) \checkmark = 8\ 000 + 1\ 300 + 120 + 16 = 9\ 436 \checkmark$	1 mark for working out and 1 mark for the correct answer (2) Please note that other strategies can be used	1	RP
Expected answer		Marks	Content area	Cognitive level
b	4 458 - 766 3 692 ✓ ✓	1 mark for working out and 1 mark for the correct answer (2) Please note that other strategies can be used	1	RP
С	$(70 + 9) \times 26$ = $(70 \times 26) + (9 \times 26) \checkmark$ = $(70 \times 20) + 70 \times 6) +$ $(9 \times 20) + (9 \times 6)$ = $1400 + 420 + 180 + 54$ = $1820 + 234 \checkmark$ = $2054 \checkmark$	2 marks for working out and 1 mark for the correct answer (3) Please note that other strategies can be used	1	RP
d	347 ÷ 5 = (300 ÷ 5) + (40 ÷ 5) + (7 ÷ 5) ✓ = 60 + 8 + 1 rem. 2 ✓ = 69 rem. 2 ✓	2 marks for working out and 1 mark for the correct answer (3) Please note that other strategies can be used	1	RP
Quest	tion 4			
4.1 a	> ✓	1 mark each	1	RP
4.1 b	> ✓	(4)	1	RP
4.2	4 /		1	RP
4.3	$\frac{1}{2}$		1	RP

SKILLS MASTERY ASSESSMENTS

Rationale

- A Skills Mastery Assessment (SMA) is one in which there is an iterative revisiting of skills, topics, subjects or themes throughout the year.
- SMA is not simply the repetition of a topic taught. It requires the deepening of it, with each successive encounter building on the previous one.
- SMA is critical in today's educational environment, especially in mathematics, where we must consistently give our learners the opportunity to revisit and practice skills they have already learned aimed at mastery.
- The traditional practice is to incorporate consolidating, revising or reviewing, through homework, morning work, small group instruction, and even after school math classes. Through SMA we are going to continuously review skills and concepts with our students.
- It makes sense that we would continue to assess their understanding on those same skills by changing the context of the question using C-P-A-W (Concrete – Pictorial – Abstract -Worded)

- When we first teach and assess a skill, many of our students have yet to master it. By incorporating a SMA activity into your classroom, you are providing your students with the opportunity to demonstrate their growth and understanding on a regular basis.
- These regular SMAs help you see where your students are always struggling. You can use the results to guide your small group instruction and customize your lessons and activities to meet the needs of your students, not just the covering of curriculum.

Implementation

- In every lesson plan there are 10 minutes set aside for consolidation and revision, meaning one could apply SMA every day for 10 minutes, before teaching a new concept for that day.
- Each SMA is using a five-item design to ensure teachers can complete it in 10 minutes.
- As a minimum, this Planner and Tracker, recommends the use of Tuesdays and Fridays, but teachers could use every day.
- Each Tuesday and Thursday you are encouraged to take 10 minutes and give a SMA to the whole class, or groups. Learners should be able to take about 5 minutes to complete

 then the teacher must remediate by addressing errors, misconceptions and misunderstandings.
- Teachers could also use the data from the SMA to help plan small group lessons for the next week.
- Teachers could also pull different students for different skills until the teacher felt confident that the learners were more confident in their responses. Then next week, repeat....new set of SMAs, similar skills being assessed, new data for small group instruction.
- These daily SMAs should be seen as a progress monitoring tool as well. This will prove
 to be effective in letting teachers know how their most struggling students are
 progressing.

SKILLS MASTERY SKILLS PER 5-ITEM ASSESSMENT

SM Assessment 1	Word names for numbers			
	Addition: fill in the missing digits			
	Multiply a two-digit number by a larger number:			
	complete the missing steps			
SM Assessment 2	Write numbers in order from smallest to biggest			
	Understand kilograms/converting			
	Counting large numbers			
	Word sum			
	Identify which fraction is biggest			
SM Assessment 3	Odd numbers – identify through objects			
<u> </u>	Identify digital time and analogue time.			
	Rounding off to the nearest 100			
	Numbers divisible by 1, 2, 3, 4, 5, 6			
	Symmetry			
SM Assessment 4	Write an addition sum to match the picture			
	Add and subtract Fractions			
	Decimals – number line			

	Multiples of 7
	Number patterns – Growing pattern
COA decessor out -	Add and subtract whole numbers up to millions
SM Assessment 5	Estimate metric measurement
	Geometric pattern
SM Assessment 6	Length – measure an object
	Covert cm/mm
	Identify the 3D object
	Symmetry
	Write in digital time.
SM Assessment 7	Complete the addition or subtraction sentence
<u> </u>	Choose numbers with a particular sum
	Subtraction patterns over increasing place values
	Find the next shape in a repeating pattern
	Find start and end times
	Fill in bigger >, smaller < or equal =
SM Assessment 8	Fill in the missing number
33.1.0 23.3.1.10110	Multiples of 7
	Fill in bigger >, smaller < or equal =
CAL descent of	Properties of division
<u>SM Assessment 9</u>	Add, subtract, multiply or divide two whole
	numbers
	3D objects
	Fraction wall
	rraction wall
SM Assessment 10	Multiply whole numbers using number lines
35.1 5 13.03311101101 10	Identify number lines and answer the questions
	Division
	Shapes
SM Assessment 11	Multiply whole numbers
23.1 3 23.2331100100 11	Multiply whole numbers using number lines
	Addition patterns over increasing place values
SM Assessment 12	Mass and Capacity
	Nets of three-dimensional figures
	Complete the addition or subtraction sentence

SKILLS MASTERY EXEMPLARS

Skills Mastery (SM) Assessment 1

Number

1.

Assessment

Which pair of dice does not fit with the others?









How tall is Jackie?



A. 1,64cm

B. 1,57m

C. 1,73m

D. 1,62m

E. 1,67m

3.

a.
$$3 \times (4+6) =$$

$$100 - 4 \times 4 =$$

b. $3 \times 3 + 8 \div 4 =$

$$(7-3) \times 3 + 2 =$$

4.

Subtract from whole thousands.

a.
$$2000 - 1 =$$

b.
$$5000 - 20 =$$

5.

Write the following in words and say if it an even or odd number:

a. 1478

b. 8735

SM Assessment 2

Number

Assessment

Write these numbers in order from the biggest to the smallest: 1.

6 021

6 201

6 001

6 012 6 120 6 010

2.

a.	b.
2 kg = g	5 L 200 ml = ml
11 kg 600 g = g	3 m = cm

3.

Circle the number that is: a. 4000 more than 3415: 3 815; 7 145; 7 415; 7 541; 7 514 b. 3 000 more than 6 201: 8 201; 9 201; 9 210; 6 501; 8 210 c. 500 more than 5 126: 5 526; 1 126; 8 126; 5 626; 7 400 4. Amanda put 48 photographs into an online photo album.
 On each page she could fit nine photos.
 How many photos were on the last page?

How many pages were full?

5. Which fraction is the biggest?

> $\frac{1}{4}$ Α

> 1 В 6

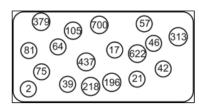
1 С 5

1 D

SM Assessment 3

Number Assessment

How many odd numbers bigger than 46 and less than 622 is in the block below?



A B C D 5 8 7 12

2. This analogue watch shows the time after sunset on a particular day. What will a digital watch show for the same time?



A. 10:02

C. 10:12

D. 22:02

E. 22:10

Round 9 021 off to the nearest 100: 3.

B. 10:10

4. divisible divisible divisible divisible divisible divisible number by 1 by 2 by 3 by 4 by 5 by 6 80 75

5. Draw as many different symmetry lines as you can into this shape.



SM Assessment 4

Number Assessment

Write an addition to match the picture:




2.

Add and subtract. Give your final answer as a whole number or as a mixed number if possible.

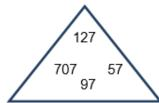
a. $\frac{4}{5} + \frac{3}{5} =$	b. $1\frac{1}{6} - \frac{2}{6} =$
----------------------------------	--

3.

Mark the following decimals on the number line: 0,55 0,08 0,27 0,80



Draw a circle around the number in the triangle that is a multiple of 7. 4.



5.

Complete the following number patterns:

1 780; 1 815; 1 850; _____; 1 920

24; 29; 36; 45; _____

SM Assessment 5

Number Assessment

Calculate. Make use of the example to guide you.

a. 23 + 25 = double 23 + 2	b. 36 + 38
= 46 + 2 = 48	
= 40	

2.

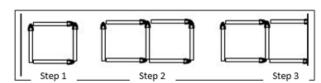
Halve the following numbers:		
a. 28 = half 20 + half 8 = 10 + 4 = 14	b. 64	

Subtract the following by breaking down the number to be subtracted.


Example: Calculate 8 936 - 3 425

$$8936 - 3000 \rightarrow 5936 - 400 \rightarrow 5536 - 20 \rightarrow 5516 - 5 = 5511$$

4. How many matches are needed to build the 4th step? ______(1



5. What is the length of the pencil? _____ (1)



SM Assessment 6

Number Assessment

1. What is the length of the pencil? _____ (1)

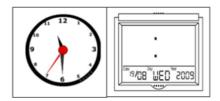


Convert the following:

4. How many lines of symmetry does the following figure have?



5. The time on the watch indicates the time in the morning. The digital clock indicates the 24h time. Write the time on the digital clock. (1)



SM Assessment 7

Number Assessment

- There are 3 red and 5 yellow marbles in a bag.
 - (a) What fraction of the marbles is red?
 - (b) What fraction of the marbles is yellow?
- 2. How many wheels do 12 bicycles and 12 tricycles have altogether?



Complete the patterns:



(1)

- b. 39; 44; 49; ____; ____
- 4.

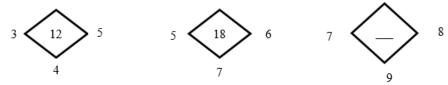


SM Assessment 8

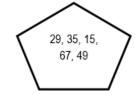
Num Assessment

ber

Fill in the missing number on the third diagram.



2. Circle the multiples of 7 in the pentagon.



- 3. Calculate using any method. You must show all your steps in your calculations. 4 749 + 4 687
- 4. Fill in with < > or =.

a.
$$\frac{3}{8}$$

b.
$$\frac{5}{8}$$

Tumi is baking a cake and she has a full 2,5 kg bag of flour. She only needs 500 g of flour for her recipe. How much flour will be left over?

1			
1			
1			
1			
1			
1			
1			
1			
1			
1			

SM Assessment 9

Number

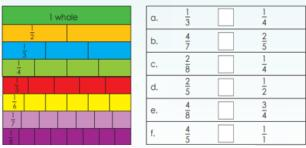
Assessment



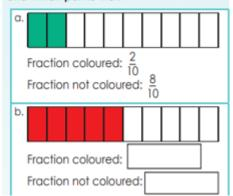
3. Divide and colour the shapes according to the information given.

a. $\frac{3}{4}$	c. <u>6</u>
b. 4/6	d.

4. Use the fraction wall to help you. Fill in > , < or = .



 Write which part of the fraction is coloured and which part is not.

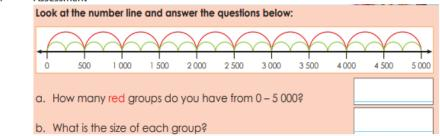


SM Assessment 10

Number

1.

Assessment



Complete the table. If you need more space for your picture, use a separate sheet of paper to draw it.

	How many do you have in a group?	How many objects are left over that do not fit into a group?	A picture	Division sum
Divide 10 objects into 5 groups.				

Quick recall. 3.

п	and the same								
		100 ÷ 2 =	500 ÷ 5 =	900 ÷ 9 =	200 ÷ 2 =	400 ÷ 4 =			
		300 ÷ 3 =	600 ÷ 3 =	800 ÷ 4 =	500 ÷ 2 =	600 ÷ 6 =			

4. A necklace is made using red and blue beads in the ratio 4:2. If there are 60 beads in the necklace:

i) How many are red?

ii) How many are blue?

5. What is the total distance around these shapes.



SM Assessment 11

Number Assessment

1. Arrange the numbers from smallest to biggest (ascending order).

> 9090 qqq 900 919 191 991

2. Look at the numbers in the box.

Highlight the even numbers.

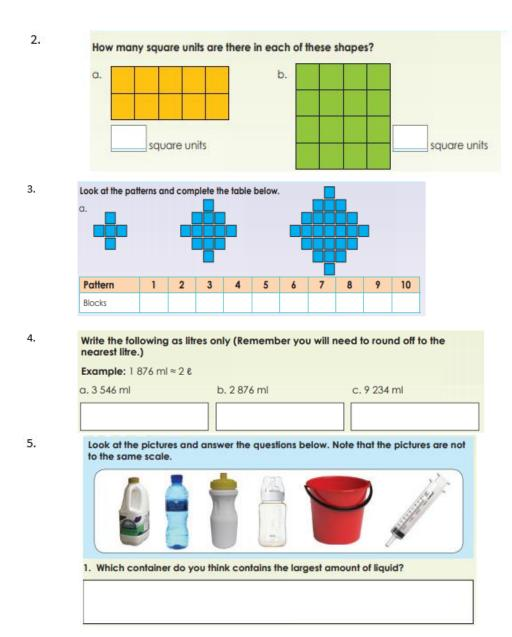
3. Write the answers to the sums.

310 + forty + 200 = ___

4. Draw the next shapes in the patterns.



Length = _____



CONSOLIDATION (REVISION) ASSESSMENTS FOR END OF TERM

These two revision assessments can be divided into four assessments for revision purposes

GRADE 4: 20 Item Consolidation Assessment 1

TERM 3 & 4

2.	Write the numbers in digits. (5) 1.1. seventy-four	12.	Look at the shapes in question 10 above. Colour the 2D shapes red and the 3D objects blue. Fill in the lines of symmetry.	(1)
4.	Arrange the numbers from biggest to smallest (descending order). (2) 051 505 55 550 050 500 515 555 Arrange the numbers from smallest to biggest (ascending order). (2) 99 0909 999 900 19 919 191 991	13.	Circle the correct words to complete the sentences. 13.1. The triangle has a diagonal vertical horizontal line of symmetry. 13.2. The letter B has a diagonal vertical horizontal line of symmetry.	(2)
5.	Look at the numbers in the box. (4) 67 90 55 716 221 294 11 513 876 910 728 5.1. Highlight the even numbers. 5.2. What do you know about even numbers? Write the answers to the sums. (6)	15.	Measure the lines in mm. 15.1. Length = 15.2. Length = 15.3. Length =	(3)
	6.1. 20 + 400 + 8 = 6.2. thirteen + 80 = 6.3. 310 + forty + 200 = 6.4. 5 + 700 + 40 = 6.5. 72 + 300 + 10 + 4 = 6.6. twelve + 6 + three hundred + twenty =		Column A Colt 16.1. I would measure the length of my classroom in mm 16.2. I would measure the length of my craser in km 16.3. I would measure the distance from Cape Town to Port Elizabeth in m	imn B

7.	Round off 394 to the:	(1)	17.	Use your ruler to draw lines measuring: (1)
	7.1. nearest 10 7.2. nearest 100			17.1. 24 mm 17.2. 1,5 cm
8.	Complete the number patterns.	(3)	18.	Complete the number chain. (3)
	8.1. 582 587 592			$ 23q \longrightarrow -q \longrightarrow $
	8.2. 840 837 834			← − ← ← ← ← − ← ← ← − ← ← ← ← ← ← ← ← ←
	8.3. 9 15 21			
9.				
	Draw the next shapes in the patterns.	(2)		
	9.1. <\\(\sigma\)			
	q2. ↓ ↑ ↓			
				1

MEMORANDUM

1.1.	74						(1)
1.2.	267						(1)
1.3.	418						(1)
1.4.	909						(1)
1.5.	1 30	6					(1)
2.1.	thirt	y-eight					(1)
2.2.	one	hundre	ed and	eleven			(1)
2.3.	three	hund	red an	d five			(1)
2.4.	five I	hundre	d and	sevent	y-eight		(1)
2.5.	one	thouse	nd thr	ee hun	dred an	d sixty	(1)
3.	555	550	515	505	500	30130713-70	
	55	051	050				(2)
4.	19	99	191	900	9090	919	
	991	999					(2)
5.1.	90	716	294	876	910	728	
						(6 x	$\frac{1}{2} = 3$
5.2.	The	last di	git is a	multipl	e of 2.		(1)
6.1.	428						(1)
6.2.	93						(1)
6.3.	550						(1)
6.4.	745						(1)
6.5.	386						(1)
6.6.	338						(1)
7.1.	390						$(\frac{1}{2})$
7.2.	400						$(\frac{1}{2})$